## Economic and Workforce Development Report: Addison County, VT

...



### **Economy Overview**

37,460

Population (2022)

Population grew by 513 over the last 5 years and is projected to grow by 654 over the next 5 years.

Jobs decreased by 454 over the last 5 years but are projected to grow by 1,231 over the next 5 years.

S78.0K

Median Household Income (2021)

Median household income is \$9.0K above the national median household income of \$69.0K. €

#### **Population Characteristics**



#### Jan 2023 Labor Force Breakdown



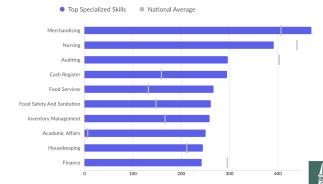
Source: EMSI, Economy Overview, 2023.

#### Top Companies Hiring in Addison County, 2018-2023

Company	Total/Unique (Mar 2018 - Mar 2023)	Posting Intensity	Median Posting Duration
Middlebury College	9,758 / 3,900	3:1	33 days
Raytheon Technologies	4,330 / 1,407	3:1	22 days
University of Vermont	1,407 / 651	2:1	31 days
BAYADA Home Health Care	597 / 294	2:1	28 days
Northlands Job Corps Center	434 / 238	2:1	52 days
Mount Abraham Unified School District	295 / 201	1:1 —	34 days
Addison Central School District	408 / 189	2:1	23 days
Walgreens Boots Alliance	541 / 182	3:1	36 days
Vermont Department Of Labor	144 / 135	1:1	33 days
Middlebury Union High School	213 / 124	2:1	26 days

Source: EMSI, Job Posting Analytics,2023.

#### Top In-Demand Skills in Addison County

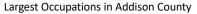


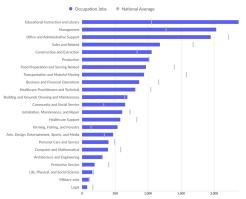
THE UNIVERSITY OF VERMONT OFFICE OF ENGAGEMENT

Source: EMSI, Economy Overview, 2023.

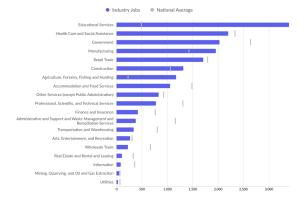
# Economic and Workforce Development Report: Addison County, VT



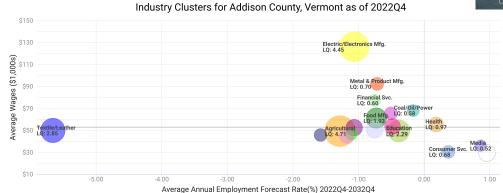




#### Largest Industries in Addison County



Source: EMSI, Economy Overview, 2023.





Source: Chmura's JobsEQ, Industry Snapshot,2023.

